THE REGISTRATION PROGRAM

Our Registration Program registers applicants who meet practical training, educational and conduct standards before they receive a certificate to practice as dietitians in Ontario.

Fair Registration Practices

The College submitted its Fair Registration Practices Report (2019) to the Office of the Fairness Commissioner. The purpose of the report is to describe how the College meets the requirements of the fairaccess legislation for registration into the profession.

Registration Committee

Six (6) Registration Committee meetings were held:

- 10 policies were reviewed and revised
- Credential assessments of 18 internationally educated applicants were reviewed with decisions letters issued

REGISTRATION AND MEMBER STATISTICS

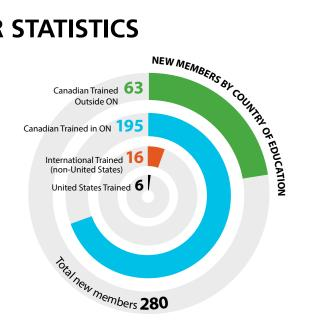
TOTAL	4239	100.0%
Unknown	1	0%
Male	125	3%
Female	4113	97%

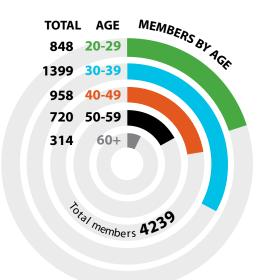
MEMBER TYPE

TOTAL	4239	100.0%
Temporary	48	1%
General	4191	99%

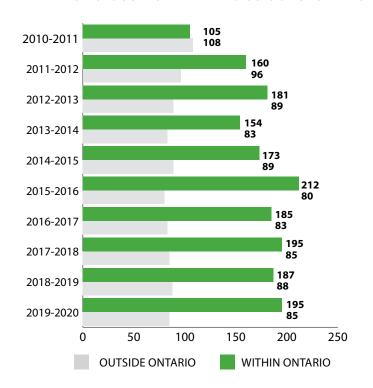
NET MEMBERSHIP GROWTH

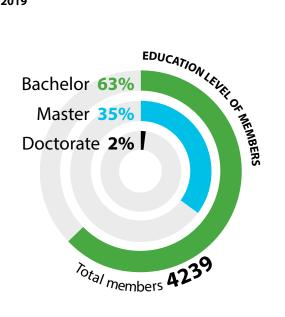
TOTAL NET GROWTH	100
Suspended	[8]
Reinstated	1
Deceased or Suspended	[1]
Resigned or Retired	[171]
New Members Admitted	279





NEW MEMBERS EDUCATION WITHIN AND OUTSIDE OF ONTARIO 2010-2019





AREAS OF PRACTICE REPORTED BY MEMBERS 2015-2020*†	2015 - 16	2016 - 17	2017 - 18	2018 - 19	2019 - 20		
AREA OF PRACTICE	NUMBER OF RESPONSES*						
Clinical One-to-One	2708	2694	2705	2775	2843		
Community (Public/Population Health)	1054	1069	884	949	943		
Academic Teaching and Education	404	395	288	301	308		
Food & Nutrition Management	364	355	299	316	308		
Research	363	345	247	271	256		
Communication	312	310	241	243	267		
Quality & Other Management	286	310	240	237	218		
Policy & Program Development	326	358	258	271	263		
Other	312	310	199	207	233		
Clinical Nutritional Management	294	313	270	274	298		
Sales & Marketing	197	205	145	163	187		
No Response	167	198	198	220	256		
TOTAL RESPONSES	6620	6664	5776	6007	6124		
TOTAL ONTARIO MEMBERS	3844	3924	4025	4139	4239		

Notes:

^{*} Some members reported working in more than one area of practice.

[†] Data reported only from RDs who reported working in dietetics, being on leave, or doing dietetics related volunteer work.

WORK SETTINGS REPORTED BY MEMBERS*†	2015 - 16	2016 - 17	2017 - 18	2018 - 19	2019 - 20	
WORK SETTINGS	NUMBER OF RESPONSES*					
Hospital including Chronic Care Institutions (Adult & Pediatric)	1333	1335	1312	1326	1356	
Long-Term Care Organization	569	592	556	558	573	
Diabetes Education Centre	519	530	504	530	553	
Private Practice	449	502	475	506	532	
Public Health Department	290	298	271	255	256	
Community Health Centre / Health Service Organization	350	371	354	379	388	
Business and Industry	369	390	337	373	360	
Family Health Team or Family Health Network	387	385	371	388	381	
University / Community College	308	310	255	272	264	
Other	266	281	224	207	233	
Local Health Integration Networks (LHINs)	130	128	118	123	126	
Government (Federal & Provincial)	126	131	123	148	142	
Non-Governmental Organization and Association (e.g., Heart & Stroke, Dietitians of Canada)	211	220	135	127	140	
Media, Public Relations & Communications Agencies	135	142	96	91	97	
Rehabilitation Centre	103	112	103	120	118	
Schools	98	97	55	54	49	
Research Facility	97	94	54	67	65	
Occupational Health / Corporate Wellness	81	83	61	59	57	
Assisted Living	38	42	34	32	30	
No Response	166	190	0	214	242	
TOTAL RESPONSES	5859	6043	5438	5615	5720	
TOTAL ONTARIO MEMBERS	3844	3924	4025	4139	4239	

Notes:

^{*} Some members reported working in more than one area of practice.

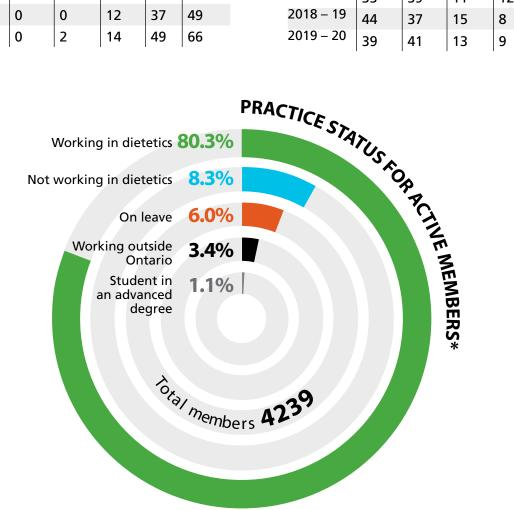
[†] Data reported only from RDs who reported working in dietetics, being on leave, or doing dietetics related volunteer work.

MEMBERS WHO RETIRED

	20-29	30-39	40-49	50-59	60+	TOTAL
2009 – 10	0	0	0	5	13	18
2010 – 11	0	0	1	4	10	15
2011 – 12	0	0	0	9	28	37
2012 – 13	0	0	2	13	40	55
2013 – 14	0	0	0	19	26	45
2014 – 15	0	0	0	10	31	41
2015 – 16	0	0	2	5	37	44
2016 – 17	0	0	1	16	36	53
2017 – 18	0	0	0	13	49	62
2018 – 19	0	0	0	12	37	49
2019 – 20	1	0	2	14	49	66

MEMBERS WHO RESIGNED

	20-29	30-39	40-49	50-59	60+	TOTAL
2009 – 10	11	22	11	5	3	52
2010 – 11	7	22	14	11	4	58
2011 – 12	10	21	11	10	2	54
2012 – 13	26	27	32	14	3	102
2013 – 14	33	24	12	18	1	88
2014 – 15	34	44	10	12	6	106
2015 – 16	39	28	12	14	4	97
2016 – 17	45	47	19	14	3	128
2017 – 18	33	39	11	12	4	99
2018 – 19	44	37	15	8	5	109
2019 – 20	39	41	13	9	3	105



^{*}This includes both general and temporary members

